





ICP Integrated Monitoring of Air Pollution Effects on Ecosystems -

ICP IM

Achievements & Priorities
2016-2017
Lars Lundin and Martin Forsius









- 1. ICP IM TF 2016
- 2. Focus of work 2016/2017
- 3. Key results and achievements
- 4. Future plans; workplan 2016-2017
- 5. ICP IM TF 2017







Database update - data from 2015 2016-12-01:

- c. 14 countries
- c. 40 countries for period 2009 2015





Integrated monitoring sites





17 countries 41 active sites Ukraine 1 Ireland restart Switzerland one new site Poland with intentions









Ongoing priority work items

Biodiversity indicators and issues related to CL and modelling Work on HM baseline, budgets and critical loads

Update results on mass balances for sulphur and nitrogen

Common EMEP and WGE Trends report - Now published

Collaboration between IM, EU projects and LTER Europe

Common workplan items related to CLRTAP strategy (e.g. CLRTAP Assessment report).







Report and scientific paper on mass balances and indicators for sulphur and nitrogen in catchments

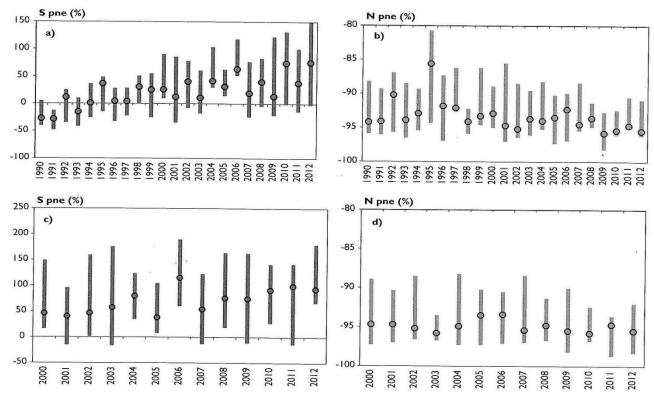


Figure 3.2 Percentiles (25%, median 50%, 75%) of percent net export (pne, %) of sulphate (SO₄) and total inorganic nitrogen (TIN) for the IM sites CZ01, CZ02, DE01, FI01, FI03, NO01, NO02, SE04 in 1990–2012 (a and b, respectively) and for the sites CZ01, CZ02, DE01, EE02, FI01, FI03, IT01, LT01, LT03, LV01, LV02, NO01, NO02, SE04, SE14, SE15, SE16 in 2000–2010 (c and d, respectively). DE01 and SE14 were omitted from the calculation of pne for TIN due to excess N mineralization after Norway spruce (*Picea abies*) dieback due to a bark beetle attack in 1996–1997 and storm logging / bark beetle attack in 2005–2009, respectively.

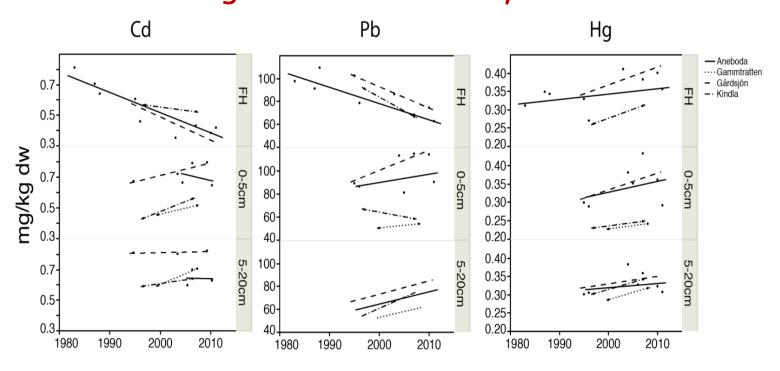








Metal content in the soil during 1980-2012 in Swedish IM-sites decrease in the humus layer but increase in deeper layers Hg increases in all layers











Planned ICP IM work and reports 2016-2017

ICP IM 25th Annual Report 2016

Report (2016) on dynamic response of vegetation changes in relation to N - Scientific paper in 2017

Report on assessing long-term trends of S and N

Report on HM in IM site compartments (2017)

Progress report on mercury with ICP Waters

Report on connections between calculated CL exceedances and observed impacts of N (2017)

In 2017 the 25th ICP IM Task Force meeting joint with ICP Waters

ICP IM 26th Annual Report 2017







Increased possibilities to deliver required science in the future

Intense collaboration between ICP:s:

- Increase the monitoring regions
- Increase policy oriented assessments

EC collaboration projects; New Horizon 2020

ICP IM relates to

ALTER-Net II

LTER Europe

LIFE Watch http://www.lifewatch.eu/

EnvEurope

EU Cost action FP0903

EU projects SoilTrEC, Expeer ...

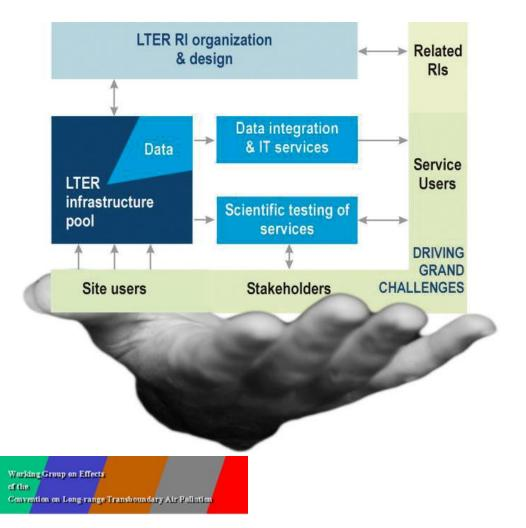








Main features of the EU Horizon 2020 eLTER project









Planned ICP IM work and reports 2018-2019

Next Workplan period

To be discussed in the Thursday TF meeting

ICP IM Mandates

WGE/EMEP Joint report

ICP IM Technical report

Database issues

ICP Waters "Acidification project/report"

ICP IM 26th Annual Report 2017







ICP IM TF 2017







Thank You for attention!



Water and Forest



The hosts





The venue



Nature





